

## NANO XL Floodlight



### 9405118 NANO XL Floodlight - 1 COB 3000K 30°

### Lighting information

Source power type	1 COB
Colour temperature	3000K
CRI	>80
MCADAMS	3
LM 80/TM-21	L80B10@>60Kh
Source power	7,00 W
Nominal flux	705 lm
Plug-in power	7,50 W
Real flux	310 lm
Maximum intensity	3420 cd/klm
Beam angle	30°

Power Supply Unit	220 ÷ 240V
Operating frequency	50/60 Hz
Power factor	0,99
Dimmable	TRIAC
Safety class	I
Wiring	External
Cable section	3 x 1,00 mm <sup>2</sup>
Cable length	5.000 mm;
Cable type	H05RN-F
Connector	To be ordered separately

**Protection Rating Breaking Strength** 

Energy efficiency class	A/A+/A++
Diffuser type	Transparent extra-clear glass
Diffuser thickness	4 mm

IP66 IK 08

.07 Corten

### Colours


Standard colour

.01 Black

.06 Grey

#### Colours available on request

O.02 White	.04 Green
	Forest
.08 Anthracite	.09 Bronze



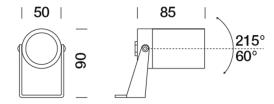
### **Platek**<sup>®</sup>



## Product features

Body and external locking flange manufactured aluminium alloy. Supplied with electronic power surge protection. Nano with constant-current transformer 24V, to be wired in parallel. NANO XL and XXL to be powered directly at 230V. For all versions grub screws in A4 stainless steel. Subjected to galvanic anodizing treatment divided into distinct phases: mechanical satin finishing, surface degreasing, anodic oxidation and final sealing. The product is painted following a continuous two step paint process (epoxy-based primer + polyester-based colour finish), which allows to generate a single thick protective coating which then generates aprotective barrier against atmospheric agents and UV rays. Before fixing the diffuser on the Platek products a Pre-treatment using an atmospheric pressure plasma process is carried out on the surface. The process activates the ionic load on the surface exactly where it is needed, thus promoting the best silicone grip possible and removing any residual release of agents for a longer lasting seal. The next steps are the coating of silicone and the assembly of the diffuser on the lighting fixture, with an automated process to guarantee the perfect sealing of the lamp. IP68 protection with Full Dry system which avoids condensation inside the product.

## Technical dimensions



## Technical shipping information

Net weight	0,70 kg
Gross weight	1,00 kg
Packaging width	170,00 mm
Packaging height	170,00 mm
Packaging depth	250,00 mm

#### 9405118 NANO XL Floodlight - 1 COB 3000K 30°

# Lighting information



Plug-in power	7,50 W
Real flux	310 lm
Maximum intensity	3420 cd/klm
Beam angle	30°

### Lighting Simulation



#### Wide beam angle

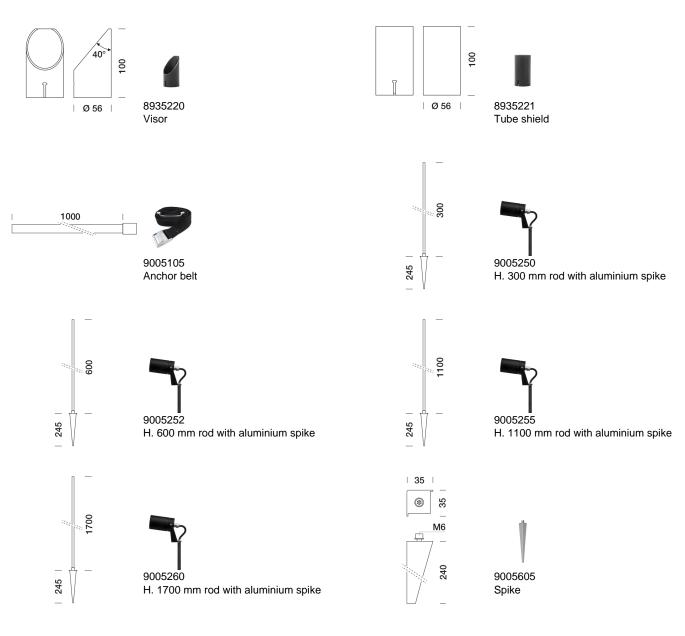
while beam angle		
simulation made with NANO XL Floodlight 7,5 W 3000K		
Optics:	30°	
Code:	9405118	
Distance between products:	4 m	
Wall height:	4 m	
Plug-in power	7,50 W	
Real flux	310 lm	
Maximum intensity	3420 cd/klm	
Beam angle	30°	

### **Platek**<sup>®</sup>



#### 9405118 NANO XL Floodlight - 1 COB 3000K 30°

## Mechanical accessories



### **Platek**<sup>®</sup>



## Electrical accessories






8917004 IP68 IN/OUT connector for 3x4 mm2 cable

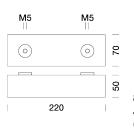




8917014 IP68 connector for 3x1,5 mm2 cable



8952021 Junction box for one floodlight (Connector 8917014 included)



#### 8952022 Junctuion box for two floodlights (Connector 8917004 included)





NANO XL Floodlight



NANO XL Floodlight - 1 COB 3000K 30°

#### The process of galvanisation and multi-coating protection

Platek goes well beyond the standards required for conventional protection processes, making use of its longstanding and in-depth expertise in aluminium alloys. All the aluminium components of the products - extruded, die-cast or turned - are subjected to a galvanic anodizing process in the phase following mechanical processing. The process increases their wear resistance and improves the adhesion of the paint. Galvanization involves three distinct phases: mechanical satin finishing and surface degreasing, anodic oxidation and fixing. After the first phase that eliminates any impurities, the aluminium body is immersed in special electrolytic tanks, in which the aluminium surface is transformed into aluminium oxide, which makes the metal more resistant. To respond optimally to the needs of the global market, all Platek products undergo a two-layer painting process. After preparation with washing and rinsing in accordance with the strictest environmental standards, the product is coated with an epoxy primer which guarantees, in addition to anodizing, an excellent degree of protection. The final step is the preparation of the polyester powder which gives the final velvety finish of the component. These last two phases, being done in a continuous cycle, form a single high-thickness layer that is resistant to the action of UV rays and atmospheric agents. This process allows corrosion resistance in salt fog that far exceeds the average standards of the market to be achieved.

#### The gluing process and plasma treatment

One of the most complex and delicate aspects in outdoor lighting products is the fitting of glass onto the lighting body. This must ensure over time an excellent degree of insulation from atmospheric agents, even in harsh environmental conditions, to maintain a stable performance with zero maintenance. The gluing process of the glass on Platek products is managed at an automated workstation, preceded by a pre-treatment of the surfaces with atmospheric pressure plasma. Pre-treatment modifies the characteristics and ionic properties of the treated surfaces, activates the polar materials at strategic points, removes any residue of detaching agents, such as silicones and oils with a precision microcleaning, favouring excellent wettability of the bonded surfaces and a stable seal in time. The gluing process of the glass with specific plasma treatment allows a bonding force four times greater than similar products to be obtained. The shaping of the surfaces is followed by the application of the silicone and the assembly of the glass onto the lighting body using an automated process that guarantees perfect sealing of the lamp.

#### Precise LED selection

All LEDS used by Platek, once assembled by trusted personnel are tested with suitable instruments to check the colour specification required by Platek standards. The choice of using only 3 McAdams colour steps and with a CRI value exceeding 90, provide a high level of light quality that is difficult to find in the world of outdoor lighting. As far as LED products are concerned, Platek has adopted a system of protection against electrostatic discharge along the entire production chain of electronic components to increase the resistance of circuits to power surges.

